BHASVIC MαTHS A1 DOUBLES ASSIGNMENT 21B

1

PART A:

Integrate the following functions with respect to *x*:

- (a) $\cos^2 2x$
- (b) $\tan^2 3x$
- (c) $\frac{2}{3x-1}$
- $(d) \quad \frac{2 \operatorname{cosec}^2 2x}{2-3 \cot 2x}$

PART B:

Find:

(a)
$$\int \left(1 - \frac{1}{x}\right)^2 dx$$

(b)
$$\int (\sin x + 2\cos x)^2 dx$$

(c)
$$\int \tan 3x \, dx$$

(d)
$$\int \frac{2\cos e^2 2x}{(2-3\cot 2x)^5} dx$$

2

AB is a uniform rod of length 5 m and weight 20 N. In these diagrams AB is resting in a horizontal position on supports at C and D. In each case, find the magnitudes of the reactions at C and D.

(a)
$$A = \frac{1 \text{ m} \cdot C}{\Delta} = \frac{3 \text{ m}}{\Delta} = \frac{D \cdot 1 \text{ m}}{\Delta} = B$$

(b)
$$A = \begin{array}{c|cccc} 2m & C & 2m & D & 1m \\ \hline & \Delta & & \Delta \end{array}$$

(c)
$$A = \frac{1.5 \text{ m}}{\triangle} = \frac{C}{2.5 \text{ m}} = \frac{D}{\Delta} = \frac{1 \text{ m}}{D} = \frac{D}{D} = \frac{D}$$

(d)
$$A = \frac{1.5 \text{ m} \cdot C}{\triangle} = \frac{2.7 \text{ m} \cdot D \cdot 0.8 \text{ m}}{\triangle} B$$

BHASVIC MαTHS A1 DOUBLES ASSIGNMENT 21B

3

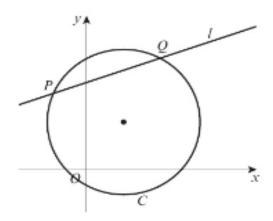
Using a suitable trigonometric substitution for x, find $\int_{\frac{1}{2}}^{\frac{\sqrt{3}}{2}} x^2 \sqrt{1-x^2} \, dx$

BHASVIC MαTHS A1 DOUBLES ASSIGNMENT 21B

4

On a coordinate grid shade the region that satisfies the inequalities y + x > 4, y < 2x - 3, $y \ge 2$ and x < 3

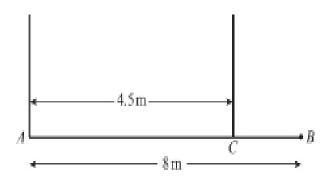
5



The circle C has equation $x^2 - 4x + y^2 - 6y = 7$ The line l with equation x - 3y + 17 = 0 intersects the circle at the points P and Q.

- (a) find the coordinates of the point P and the point Q.
- (b) find the equation of the tangent at the point P and the point Q.
- (c) find the equation of the perpendicular bisector of the chord PQ.
- (d) Show that the two tangents and the perpendicular bisector intersect at a single point and find the coordinates of the point of intersection.

6



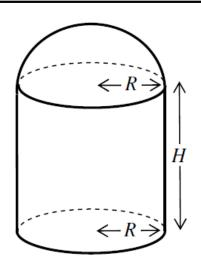
A uniform bean AB has weight w N and length 8 m. The beam is held in a horizontal position in equilibrium by two vertical light inextensible wires attached to the beam at the points A and C where AC = 4.5 m, as shown in the diagram. A particle of weight 30 N is attached to the beam at B.

- (a) Show that the tension in the wire attached to the beam at C is $\left(\frac{8}{9}W + \frac{160}{3}\right)$ N.
- (b) Find, in terms of W, the tension in the wire attached to the beam at A.

Given that the tension in the wire attached to the beam at C is twelve times the tension in the wire attached to the beam at A.

(c) Find the value of W.

7



The figure above shows a hollow container consisting of a right circular cylinder of radius R and height H joined to a hemisphere of radius R.

The cylinder is open on one of the circular ends and the hemisphere is also open on one of its circular ends so that the resulting object is completely sealed. Given that the volume of the container is V, show that the surface area of the container is minimised when R=H, and hence show further that this minimum surface area is $\sqrt[3]{45\pi V^2}$

BHASVIC MαTHS A1 DOUBLES ASSIGNMENT 21B

8

The radius, R, of a circle, in cm, at time t seconds is given by $R = 10(1 - e^{-kt})$, where k is a positive constant and t>0.

Show that if A is the Area of the circle, in cm², then $\frac{dA}{dt} = 200\pi k(e^{-kt} - e^{-2kt})$

BHASVIC MαTHS A1 DOUBLES ASSIGNMENT 21B

9

A curve *C* has equation $3^x = y - 2xy$

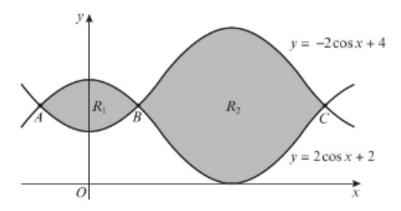
Find the exact value of $\frac{dy}{dx}$ at the point on C with coordinates (2, -3).

10

- (a) Find $\int \sec^2 3x \, dx$
- (b) Using integration by parts, or otherwise, find $\int x \sec^2 3x \, dx$
- (c) Hence show that $\int_{\frac{\pi}{18}}^{\frac{\pi}{9}} x \sec^2 3x \, dx = p\pi q \ln 3$, finding the exact values of the constants p and q.

11

The diagram shows a sketch of part of the curves with equations $y = s \cos x + 2$ and $y = -2 \cos x + 4$



- (a) Find the coordinates of the points A, B and C.
- (b) Find the area of region R_1 in the form $a\sqrt{3} + \frac{b\pi}{c}$, where a, b and c are integers to be found.
- (c) Show that the ratio of R_2 : R_1 can be expressed as $(3\sqrt{3} + 2\pi)$: $(3\sqrt{3} \pi)$

12

Rabbits were introduced onto an island. The number of rabbits, *P*, *t* years after they were introduced is modelled by the equation

$$P = 80 e^{\frac{1}{5}t}, \quad t \in \mathbb{R}, \quad t \ge 0.$$

- (a) Write down the number of rabbits that were first introduced to the island.
- (b) Find the number of years it would take for the number of rabbits to first exceed 1000.
- (c) Find $\frac{dP}{dt}$
- (d) Find P when $\frac{dP}{dt} = 50$.

13

Two functions f and g are defined by

$$f: x \mapsto \frac{25}{3x-2}, x \in \mathbb{R}, : 1 < x \le 9 \text{ and } g: x \mapsto x^2, x \in \mathbb{R}, : 1 < x \le 3.$$

- (a) the range of f (using a sketch to illustrate your answer)
- (b) the inverse function f^{-1} stating its domain
- (c) the composite function fg, stating its domain
- (d) the solutions to the equation $fg(x) = \frac{2}{x-1}$

14

The mass M at time t of the leaves of a certain plant varies according to the differential equation $\frac{dM}{dt} = M - M^2$

- (a) Given that at time t = 0, M = 0.5, find an expression for M in terms of t.
- (b) Find a value of M when $t = \ln 2$.
- (c) Explain what happens to the value of *M* as *t* increases.

BHASVIC MαTHS A1 DOUBLES ASSIGNMENT 21B

14

https://www.madasmaths.com/archive/iygb practice papers/c4 practice pape rs/c4 n.pdf

BHASVIC MαTHS A1 DOUBLES ASSIGNMENT 21B

1 - Answers

PART A:

(a)
$$\frac{1}{2}x + \frac{1}{8}\sin 4x + c$$

(b)
$$\frac{1}{3} tan 3x - x + c$$

(c)
$$\frac{3}{2} \ln|3x - 1| + c$$

(d)
$$\frac{1}{3}\ln|2 - 3\cot 2x| + c$$

PART B:

(a)
$$x - \frac{1}{x} - 2 \ln|x| + c$$

(b)
$$\frac{5}{2}x + \frac{3}{4}sin2x - cos2x + c$$

(c)
$$-\frac{1}{3}\ln|\cos 3x| + c$$

(d)
$$-\frac{1}{12}(2-3\cot 2x)^{-4}+c$$

BHASVIC MαTHS A1 DOUBLES ASSIGNMENT 21B

- (a) 10 N, 10 N
- (b) 15 N, 5N
- (c) 12 N, 8 N
- (d) 12.6 N, 7.4 N



4 - Allsweis	
Use graph sketching app	
	TAP
	TAP TO RETURN
	TURN

BHASVIC MαTHS A1 DOUBLES ASSIGNMENT 21B

(a)
$$P(-2,5)$$
 and $Q(4,7)$

(b)
$$y = 2x + 9$$
 and $y = -\frac{1}{2}x + 9$

(c)
$$y = -3x + 9$$

BHASVIC MαTHS A1 DOUBLES ASSIGNMENT 21B

6 - Answers

(a)
$$\frac{9}{2}T_c = 4W + 8 \times 30$$

 $\frac{9}{2}T_c = 4W + 240$
 $9T_c = 4W + 480$
 $T_c = \frac{8}{9}W + \frac{160}{3}$

(b)
$$T_A = \frac{w}{6} - \frac{70}{3}$$

(c) 750 N


A1 DOUBLES ASSIGNMENT 21B 7 - Answers

Proof TAP TO RETURN

8 - Answers

Proof TAP TO RETURN

BHASVIC Maths A1 DOUBLES ASSIGNMENT 21B



BHASVIC MαTHS A1 DOUBLES ASSIGNMENT 21B

$$(a) \frac{1}{3} \tan 3x + c$$

(b)
$$\frac{1}{3}x \tan 3x - \frac{1}{9} \ln|\sec 3x| + c$$

(c)
$$\int_{\frac{\pi}{18}}^{\frac{\pi}{9}} x \sec^2 3x = \left[\frac{1}{3}x \tan 3x - \frac{1}{9}\ln|\sec 3x|\right]_{\frac{\pi}{18}}^{\frac{\pi}{9}}$$

$$= \left(\frac{\sqrt{3}\pi}{27} - \frac{1}{9}\ln 2\right) - \left(\frac{\sqrt{3}\pi}{162} - \frac{1}{9}\ln\frac{2}{\sqrt{3}}\right)$$

$$= \frac{5\sqrt{3}\pi}{162} - \frac{1}{9}\ln 2 + \frac{1}{9}\ln 2 - \frac{1}{9}\ln\sqrt{3}$$

$$= \frac{5\sqrt{3}\pi}{162} - \frac{1}{18}\ln 3 \Rightarrow p = \frac{5\sqrt{3}\pi}{162} \text{ and } q = \frac{1}{18}$$

BHASVIC MαTHS A1 DOUBLES ASSIGNMENT 21B

(a)
$$A\left(-\frac{\pi}{3},3\right)$$
, $B\left(\frac{\pi}{3},3\right)$ and $c\left(\frac{5\pi}{3},3\right)$

(b)
$$a = 4$$
, $b = -4$, $c = 3$ (or $a = 4$, $b = 4$, $c = -3$)

(c)
$$R_2 = \int_{\frac{\pi}{3}}^{\frac{5\pi}{3}} (-2\cos x + 4) dx - \int_{\frac{\pi}{3}}^{\frac{5\pi}{3}} (2\cos x + 2) dx$$

$$= \int_{\frac{\pi}{3}}^{\frac{5\pi}{3}} (-4\cos x + 2) dx = [-4\sin x + 2x]_{\frac{\pi}{3}}^{\frac{5\pi}{3}}$$

$$= \left(2\sqrt{3} + \frac{10\pi}{3}\right) - \left(-2\sqrt{3} + \frac{2\pi}{3}\right) = 4\sqrt{3} + \frac{8\pi}{3}$$

$$R_2: R_1 \Rightarrow 4\sqrt{3} + \frac{8\pi}{3}: 4\sqrt{3} - \frac{4\pi}{3} \Rightarrow 3\sqrt{3} + 2\pi: 3\sqrt{3} - \pi$$

BHASVIC MαTHS A1 DOUBLES ASSIGNMENT 21B

- (a) 80
- (b) 12.6286...
- (c) $\frac{dP}{dt} = 16e^{\frac{t}{5}}$
- (d) 250

BHASVIC MαTHS A1 DOUBLES ASSIGNMENT 21B

(a)
$$1 \le f(x) \le 25$$

(b)
$$f^{-1}: x \mapsto \frac{25+2x}{3x} \quad x \in \mathbb{R} \quad 1 \le x \le 25$$

(c)
$$\operatorname{fg}: x \mapsto \frac{25}{3x^2 - 2}$$
 $x \in \mathbb{R}$ $1 \le x \le 3$

(d)
$$x = \frac{7}{6}$$
 or $x = 3$

(a)
$$M = \frac{e^t}{1 + e^t}$$

- (b) $\frac{2}{3}$
- (c) M approaches 1

BHASVIC MαTHS A1 DOUBLES ASSIGNMENT 21B

14 - Answers

https://www.madasmaths.com/archive/iygb practice papers/c4 practice pape rs/c4 n solutions.pdf